

How Graphene Car Wash Works

Introduction to Graphene Car Wash

Graphene car wash uses a special graphene coating for protection, unlike regular car washing methods.






Step 1

The Graphene Coating Application

A special graphene solution is sprayed or applied to the car's surface.





Step 2

Bonding with the Paint

The graphene forms a strong bond with the car's paint, creating a protective layer.

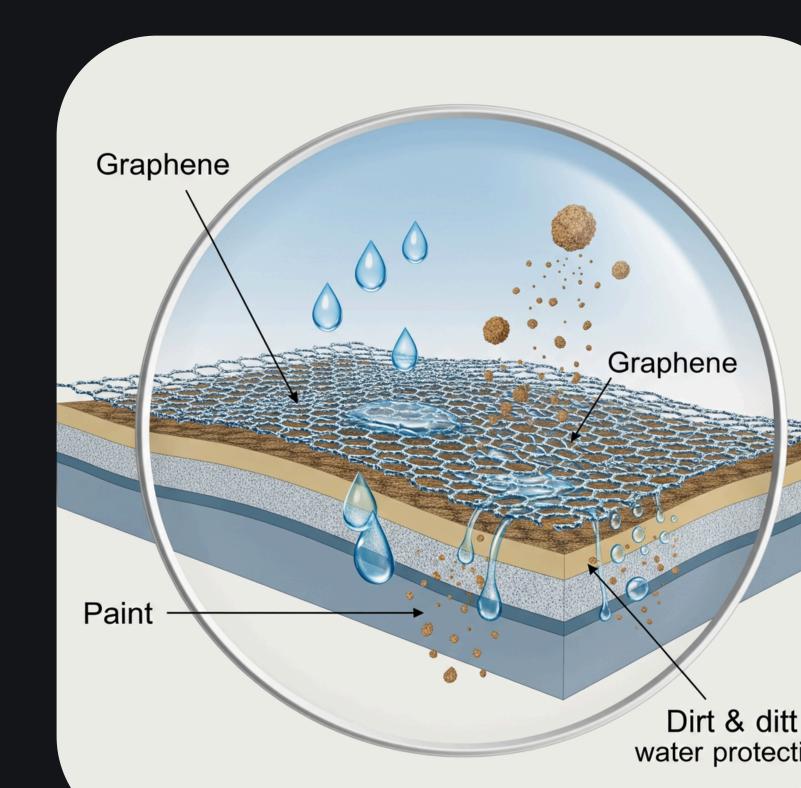




Step 3

Formation of Protective Layer

The coating creates an invisible shield on the car's surface, preventing dirt, water, and UV damage.






Result

Long-lasting Protection

This layer provides protection for months, keeping your car clean and protected from the elements.





Conclusion

Graphene in Action

Graphene car wash offers superior, long-lasting protection compared to traditional washing methods.

